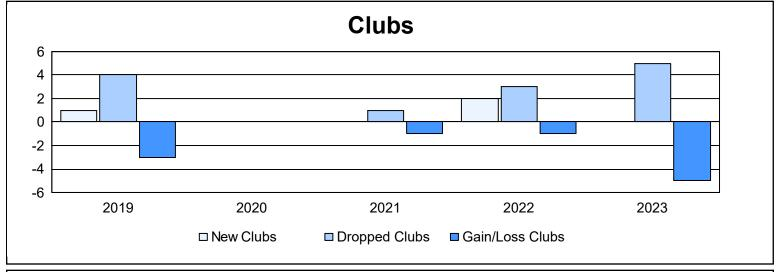
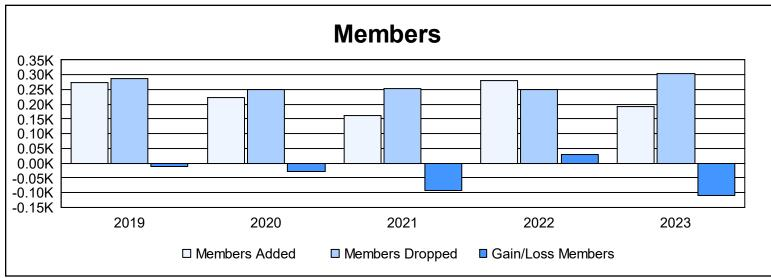
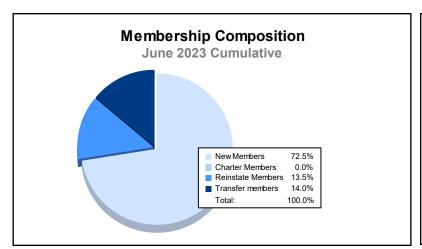
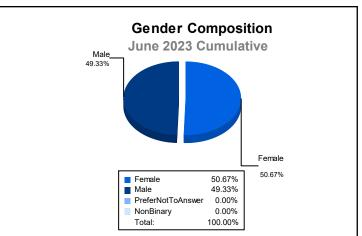
District 35 I As of June 2023 Cumulative

Year	New Clubs	Dropped Clubs	Gain/ Loss Clubs	New Members	Charter Members	Reinstate Members	Transfer Members	Total Member Added	Total Members Dropped	Gain/ Loss Members
2018-2019	1	4	-3	186	46	19	24	275	287	-12
2019-2020	0	0	0	163	11	19	28	221	249	-28
2020-2021	0	1	-1	134	2	8	17	161	254	-93
2021-2022	2	3	-1	183	60	17	19	279	251	28
2022-2023	0	5	-5	140	0	26	27	193	304	-111
Average	1	3	-2	161	24	18	23	226	269	-43









MBR0065 Page 2 of 2 5/10/2024 0:27:58PM